

WHITE PAPER

A Data-Driven Defense:

Transforming Security with Reporting Intelligence



TRACKTIK

www.tracktik.com

Every day, security teams around the globe gather vast amounts of data from various sources, aiming to safeguard assets and individuals with efficiency. However, the real challenge—and opportunity—lies not just in the collection of this data, but in its intelligent interpretation.

In this whitepaper, we explore cutting-edge analysis and reporting capabilities within security workforce management technology and how it creates a bridge between raw data collection and the actionable intelligence you need to make informed decisions. Using these data analysis and reporting tools, security operations can go from reactive to proactive.

4 Key Insights from Security Operations Data Reports

Leveraging your data is an essential activity now for uncovering efficiencies in your own operations and for your clients.

Let's explore how security teams can benefit from diving deep into the operational data and analytics gathered inside TrackTik's reporting functions. Here are four groups of data analytics to help drive your business forward and the system reports that can help inform them.



1

Incident Analytics



Staying ahead of potential threats requires not just vigilance but strategic planning and informed decisiveness. Customization is key to unlocking more robust incident analytics. By tailoring your reporting and analytics to fit your specific needs, you gain a clear understanding of all incidents that your security teams encounter on-site.

With advanced mobile security technology and applications, your teams can scan checkpoints and submit customized incident reports in real-time, complete with pictures and video, directly from their mobile devices.

Here's how leveraging incident reporting analytics can enhance your operational efficiency:



Data-Driven Decision Making

By analyzing patterns and trends from incident reports, you can make informed decisions on where to allocate resources more effectively. For example, if a particular area is showing an increase in incidents, additional patrols or surveillance can be deployed accordingly.

By continuously analyzing incident reports, you can identify inefficiencies in current operations and take corrective action. This might include adjusting patrol schedules, improving response times, or upgrading security technology and equipment.

Predictive Analytics

Incident reporting analytics can be used to predict future security breaches or problem areas. By understanding the types of incidents that frequently occur and their locations, you can proactively address potential security vulnerabilities before incidents happen, preventing loss or damage.

Detailed analytics can reveal times, locations, and types of incidents that are most common, enabling you to allocate human and technological resources more efficiently. This targeted deployment can reduce waste and ensure that patrols or surveillance are concentrated where they're needed most.



Training and Development

Analyzing incident reports can highlight areas where security personnel may need additional training or resources. This insight allows you to tailor training programs to address specific weaknesses or to prepare staff better for the types of incidents they are most likely to encounter.



Enhanced Client Reporting and Trust

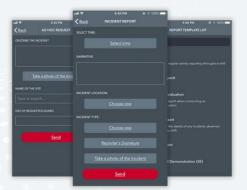
Providing clients with detailed analytics and trends from incident reports can enhance transparency and build trust. This data-driven approach to reporting not only demonstrates a proactive stance but also provides valuable insights for clients on their security strategies.

TrackTik's Incident Report

Capture detailed documentation of incidents, actions taken by your security team, and even recommendations for improvement within TrackTik's hassle-free security incident reporting. Dive into how incidents were managed to better understand how to resolve future security issues.

Data Collected from TrackTik's Incident Report

- Timestamps of any incidents that occurred accompanied by GPS location
- Images of the incident to meet the requirements of your security environment and your stakeholders



TrackTik's Daily Activity Report

Comprehensive, customizable monitoring with automatic updates to ensure clients can efficiently track activities on their properties.

Data Collected from TrackTik's Daily Activity Report

- Summary of all daily activities
- Checkpoint tours completed and any shift updates



2

Dispatch and Mobile Patrol Analytics



Capturing patrol activity data in real-time ensures efficient coverage of areas, guarantees no corner is left unwatched, and facilitates prompt responses to incidents as they occur. This real-time oversight is fundamental in not only reacting to situations but proactively managing potential security threats.

Dispatch and mobile patrol analytics can help uncover inefficiencies and unlock opportunities including:



Optimized Patrol Routes

Analytics can provide data on the most frequented areas of concern, helping you create optimized patrol routes that focus resources where they're needed most, reducing unnecessary travel and saving on time and fuel costs.



Automated Dispatching

Analytics can speed up response times by automating the dispatch process. When an alarm is triggered, the system can immediately determine the nearest patrol unit and dispatch them to the location without manual intervention.



Performance Monitoring

Track patrol performance against established KPIs and use this data to improve training, revise protocols, and recognize areas where resources are either wasted or insufficient.



Proof of Meeting Service Level Agreements

GPS tracking and time-stamped activity logs from mobile patrol units supply undeniable proof that patrols have been conducted as promised, enhancing client trust and satisfaction.



Reduced Response Times

Dispatch analytics can help identify any delays or bottlenecks in response times, allowing you to create more effective dispatch strategies and minimize incident resolution times.

TrackTik's Dispatch Report

Ensure all incidents are promptly addressed with real-time tracking. This helps you make proactive service recommendations to enhance mobile security for your stakeholders.

Data Collected from TrackTik's Dispatch Report

- Job type, account, user, priority, date, month, year, day of the week, and hours per day
- Set warning and alert thresholds for various statuses and track personnel location and ETA

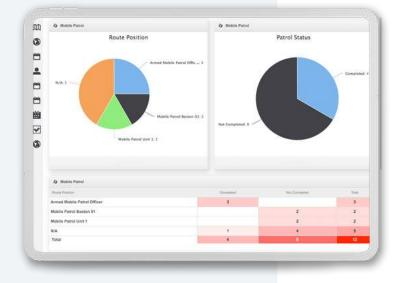
	lam Response (I		Parking Lot Inspe	sction (F4)		Ite Inspection (F5) Mobile Patrol Resp	onse (F6)	Unlock / Lock Services (F7)	Dispatch Site Inspection	(F8)
Th:	pe to filter		View All Region	a	M	+ Job Type + Omenage	6 Alerta	1 Warnings		
	Current									
00	KEY 0	Prioritÿ	DescriptionC	Time 0		Account	Status	Link O SLA	Cancel	Assigne
282	ALM-01-282	3 - Urgent	Alarm Response	10:40am 94/25/2925		Heat Inc. INWHEA 1009 Avenue des Canadiens-de-Moninéal , Montreal, QC H4B 500	All Clear	23h38m 00:51	Billable If cancelled	Oliver Hudson
281	ALM-01-281	3 - Urgent	Alarm Response	11:16am 04/11/2021		Solar Utilities #SU-01 8140 boul, Henri-Bourassa Est., Montréal- Nord, QC H15G2H3	Analgeoid	4 days 23.56 23h:56a		Billy McGibb
278	ALM-01-278	3 - Urgent	Alarm Response	03105pm 04/08/2823		Heat Inc. #NW-HEA 1909 Avenue des Canadiens-de-Monthéal , Montreal, GC H4B 500	On the Way	6 days 20:07 20b 16m		Oliver Hudson
277	ALM-01-277	3 - Urgent	Alarm Response	11:18am 04/09/2021		Merie D Huntling Club #SW-MER 10570, rue Lajeunesse , Monhreat, QC H3L 2E6	Report. Completed	6 days 00:00 23h:54m	Billable It cancelled	Ricky Grines
275	ALM-01-275	3 - Urgent	Alarm Response	05:35am 04/05/203		Corporate-Site #UK-ALT 1E Mentmore Terrace, London E8 30Q , London, E8 30Q	On Site: Patrolling	11 days 00:19 5h:17m	Dilable If cancelled	David Budd
274	ALM-01-274	3 - Urgent	Alarm Response	06:27am 04/04/3025		Corporate-Site #UK-ALY 1E Mentmore Tempoe, London E8 3DQ , London, E8 3DQ	On the Way	12 days dh:44m		David Budd
264	ALM-01-264	3 - Urgent	Alarm Response	12:45pm 03/26/2021		Sun Life Building #NW-SUN 1155 Metcalle St., Montreal, QC H38 2V6	Refused	7 days 22.27 1h:15m		Not Assigne
258	ALM-01-258	3-	Alarm	02:51pm		Gemaine Distributors #NW-GEM 11000 Mancheca Rd #101 , Austin, TX 78748	Resignal	26 days 20:21		TrackTil

TrackTik's Mobile Patrol Summary

With the data collected on your mobile patrols, you can take transparency to the next level by easily creating detailed, custom tailored reports for each customer.

Data Collected from TrackTik's Patrol Summary

- Break down patrols by route position, account, patrol status, and user
- Categorize by date, month, year, day of the week, job type, run sheet, and regional office





3

Billing Analytics



With an understanding of how money comes into your business and where it's spent, you can gain critical insights into top-performing clients, sales trends, and your most profitable territories. With automated processes for contracting and invoicing, along with billing period analytics, you'll find it easier to forecast your revenue. View billing per item, account, time period and geography and call up dashboards showing sales to date, top ten clients, and much more.

Billing data and analytics can empower strategic decision-making while providing the following benefits:



Enhanced Revenue Management

Billing analytics allow you to precisely track revenue streams, identify which services are the most profitable, and adjust offerings accordingly to maximize income.



Improved Billing Accuracy

Reduce errors in billing, ensure accurate invoicing based on the actual services provided, and decrease the time spent on resolving billing disputes.



Efficient Resource Allocation

By analyzing billing data, you can better understand client demands and resource utilization, enabling you to allocate guards and resources more effectively to meet client needs without overspending.



Optimized Pricing Strategies

You can use insights from billing analytics to tailor pricing strategies, offering competitive rates without sacrificing profit margins, which can be particularly beneficial in negotiating contracts or bids.



Increased Client Satisfaction

Accurate and transparent billing strengthens trust between you and your clients, improving customer satisfaction and retention.



Streamlining Administrative Processes

Automated billing analytics can significantly reduce the administrative workload associated with manual billing processes to increase efficiency, reduce human error and lower operational costs.



TrackTik's Shift Summary Report

Efficiently manage and review employee shifts with detailed reports, including work locations, report completions, video interventions, and GPS tracks, all accessible and exportable for better operational oversight.

Data Collected from TrackTik's Shift Summary Report

- Overview of daily shifts worked as well as clock-in and clock-out times
- Shifts completed for accurate billing

Mobile Dispatch Settings Overvi			oli Billing LoneWorker					
186 🗢 \$480,806.	47 🔬 0	D A 233	ENDING CONTRACTS					
Gates to Date				D Top 1	0 Clients			
uni Farge	Range	Institutes	Sales	Rack	Customer		Ratio	12 Months Sales
oday		\$0.00		1	BrandAlliance		44%	\$162,528.89
/eek-to-date	5	\$1,748.0	io II.	2	Area 10		21%	\$79,100.31
fonth-to-date	14	\$19,688	00 ×	3	Alternate Care F	Facility - HIE	6%	\$20,925.45
uarter-to-date	50	\$50,485	80	4	Ebury Bridge Estate		5%	\$18,533.97
fear-to-date 217		\$318,004	\$318,004.07		JD Fire		5%	\$17,763.84
				6	Slaka Spa		4%	\$15,035.34
	View All Invoices			7	DMA - Construct	tion	4%	\$13,587.17
				8	Dynamite Indus	ntés	3%	\$12,259.83
Sales Per Type				9	TrackTik Trainin	· 0	2%	\$6,832.21
D ones de labe			1.in	10	Poblada Apartn	nents.	2%	\$6,323.68
rmed Guarding (NE)			\$451,838.96					
narmed Guarding (NE)			\$362,999.85					
tobile Patrol (NE)			\$153,701.00	D Apro	Summary			
Cleaning Service-Premium 9/15/20200				Apro		Tracet	Amount	
Alarm Response (NE) \$45,285.59				Current		10		\$2,996.79
Snow removal (40,000 co						24		dayar m
General (NE) \$17,493.83						20	8	\$27,845.18
Guarding \$34,320,00						21		\$28,550.63
Static Guarding (NE) \$10,410.00						13		\$12,285.33
Mobile Device (NE) 59.571.00					120+ 155			\$382,496.59
upplies			\$6,325.00					
lourly Serv.			\$5.629.00					
fonitoring (NE)			\$1,865.99					

4

Scheduling Analytics



Utilizing scheduling analytics offers benefits that can enhance your operational efficiency, optimize workforce management, and improve overall service delivery. Here are some of the key advantages:



Increased Operational Efficiency

Scheduling analytics can help in identifying inefficiencies in shift allocations and guard deployments, enabling adjustments to be made that streamline operations and reduce unnecessary overtime costs. Track shift statuses such as late, approval needed, and vacant shifts while you quickly address staffing needs to ensure smoother operations.



Optimized Workforce Utilization

By analyzing scheduling data, you can better match guard skills and qualifications with client needs, ensuring that the right personnel are assigned to the right locations to improve service quality.



Reduced Labor Costs

Analytics can pinpoint areas where labor costs can be minimized without compromising security effectiveness, for instance, by identifying overstaffing situations or optimizing shift rotations to avoid excessive overtime.



Enhanced Forecasting Accuracy

Scheduling analytics enable you to predict staffing needs based on historical data, trends, and predictive modeling, ensuring that personnel are effectively allocated in anticipation of varying demands.



Improved Guard Satisfaction and Retention

Efficient scheduling that considers guards' preferences and availability can lead to increased job satisfaction, which in turn can reduce turnover rates and associated training costs.



Compliance Management

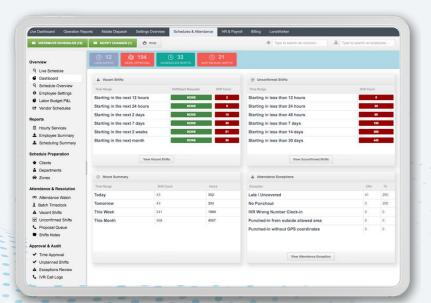
Scheduling analytics can help in ensuring compliance with labor laws and contractual obligations by monitoring work hours, rest periods, and ensuring adequate coverage is maintained.

TrackTik's Attendance Report

Streamline attendance management and proactively manage overtime by overseeing shift completion reports and break time records.

Data Collected from TrackTik's Attendance Report

- Overview of shifts worked and breaks taken
- Track when guards are nearing overtime thresholds to schedule appropriately



C TrackTik's extensive reporting options originally caught my attention. As someone who thrives on numbers, the ability to pull data-driven reports and conduct detailed performance audits on security guard activity and time management was precisely what I was looking for."

Nick Karwani President / CEO of Security Consulting Group Inc.

Dynamic Insights for Success



TrackTik offers dynamic reporting through an intuitive drag-and-drop interface, making it easy to select and include only the most relevant information. This allows you to customize reports based on the specific factors or KPIs that matter most to you, adding essential information at your fingertips. The enhanced reporting features streamline your processes and reduce redundancy by providing tailored, targeted, and contextualized insights.

Performing advanced analysis on your security operations data and even then, sharing key reports with your clients, you position your business for greater success. Additionally, the ability to present actionable intelligence to your stakeholders not only enhances transparency but also builds trust and credibility. Leveraging these insights built into TrackTik can lead to informed, proactive decision-making, increased client satisfaction, and a noticeable impact on the bottom line.

Ready to transform your security operations with data-driven insights and comprehensive reporting? Contact us today to request a demo!

C Telephone	US: +1 (888) 454-5606 CA: +1 (514) 312-2870 UK: +44 203 3994 7225
💟 Our e-mail	Sales@tracktik.com
🚱 Our website	www.tracktik.com

